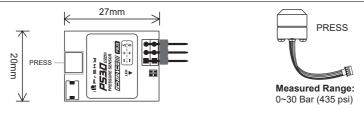
# Instruction Manual for FrSky Pressure Sensor - PS30 ADV

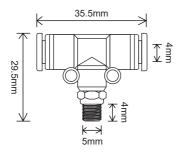
### Introduction

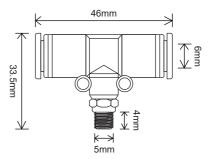
Thank you for purchasing FrSky Pressure Sensor - PS30 ADV. It is designed for FrSky Smart Port enabled system, and can measure pressure. In order to fully enjoy the benefit of it, please read the instruction manual carefully and set up the device as described below.

Note: All instructions, warranties and other collateral documents are subject to change at the sole discretion of FrSky Electronic Co., Ltd. For further information, please visit <a href="www.frsky-rc.com">www.frsky-rc.com</a> and click the support tab for this product.

### Overview







## **Specifications**

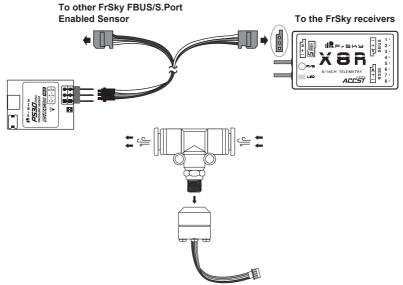
- Dimension: 37\*20\*7mm (L×W×H)
- · Weight: 2.9g
- Operating voltage: 4-10V
- Current drain: 5mA@5V
- Pressure measurement
  - Measurement range: 0~30 Bar (435 psi)
  - Overpressure: 50 Bar
- · Safety pressure (T-Connector): 15Bar
- · Compatible with FBUS/S.Port protocol



# Instruction Manual for FrSky Pressure Sensor - PS30 ADV

## Set Up

Pressure sensor - PS30 ADV is compatible with FrSky Smart Port enabled receivers. Other FrSky S.Port enabled sensors include new Smart Port enabled Variometer Sensor, GPS Sensor, RPM Sensor, Airspeed Sensor, and so on. For more details, please refer to the corresponding receiver instruction manual. All sensors could daisy chain with each other through their Smart Port. The ID number of the device could be changed by Free Link (Windows/android/ios).



Connect the T-Connector to the pressure measuring head.

Warning: 1. Do not disassemble the pressure measuring head!

2. Keep the circuit board away from water, vibration, or fuel.

### **LED Status**

Connect the output Port of the sensor to the receiver, select S.Port/FBUS on the receiver setup screen, the sensor will automatically recognize.

LED Status	S.Port	FBUS
Flash slowly	YES	NO
Flash quickly	NO	YES

FrSky is continuously adding features and improvements to our products. To get the most from your product, please check the download section of the FrSky website www.frsky-rc.com for the latest update firmware and manuals